# 2024 Flute-Pic Audition Material

Student is instructed to record audition material in ONE sitting to ONE mp3 file in the order listed. <u>Students who wish to be considered for piccolo seating should record one flute audition and one piccolo</u> <u>audition. For these students, directors should create 2 entries: one for flute and one for piccolo.</u>


Files are to be delivered to the student's band director for upload to the audition system or uploaded by the student using the director-issued QR code and pin. If possible – save the file as student's name. Tempos are guides – if slower tempos are necessary for the technical etudes, that is completely fine. Do not record with the metronome on. DO NOT be intimidated – just do your best! <sup>(i)</sup>

# The audition system is a BLIND AUDITION system, so DO NOT speak on your recorded audition.

- Number of octaves and articulation should be what you are used to doing
  - C Major
  - Chromatic

### **B.** Excerpts

A. Scales



END of 1st excerpt


# **B. Flute-Pic Excerpts continued**











# 2024 Oboe-English Horn Audition Material

Student is instructed to record audition material in ONE sitting to ONE mp3 file in the order listed. <u>Students who wish to be considered for English horn seating (if a part exists) should record one oboe audition</u> <u>and one English horn audition. For these students, directors should create 2 entries: one for oboe and one for EH.</u>


Files are to be delivered to the student's band director for upload to the audition system or uploaded by the student using the director-issued QR code and pin. If possible – save the file as student's name. Tempos are guides – if slower tempos are necessary for the technical etudes, that is completely fine. Do not record with the metronome on. DO NOT be intimidated – just do your best! <sup>(i)</sup>

#### A. Scales

- Number of octaves and articulation should be what you are used to doing
  - Eb Major
  - Chromatic



#### **B.** Excerpts



END of 1<sup>st</sup> excerpt | next excerpt on next page

# **B. Oboe-EH Excerpts continued**



## 2024 Bassoon Audition Material

Student is instructed to record audition material in ONE sitting to ONE mp3 file in the order listed. That SINGLE file is to be delivered to the student's band director for upload to the audition system or uploaded by the student using the director-issued QR code and pin. If possible – save the file as student's name. Tempos are guides – if slower tempos are necessary for the technical etudes, that is completely fine. Do not record with the metronome on. DO NOT be intimidated – just do your best! ©

#### The audition system is a BLIND AUDITION system, so DO NOT speak on your recorded audition.

#### A. Scales

- Number of octaves should be what you are used to doing
  - Bb Major, all slurred and up to 3 octaves if possible
  - Chromatic, all slurred

#### **B.** Excerpts

Andante con moto (=72)



END of 1st excerpt

# **B.** Bassoon Excerpts continued










# 2024 Bb Clarinet Audition Material

Student is instructed to record audition material in ONE sitting to ONE mp3 file in the order listed. That SINGLE file is to be delivered to the student's band director for upload to the audition system or uploaded by the student using the director-issued QR code and pin. If possible – save the file as student's name. Tempos are guides – if slower tempos are necessary for the technical etudes, that is completely fine. Do not record with the metronome on. DO NOT be intimidated – just do your best! ©

#### A. Scales

- Number of octaves and articulation should be what you are used to doing
  - **G Major**
  - Chromatic
- The audition system is a BLIND AUDITION system, so DO NOT speak on your recorded audition.

### **B.** Excerpts







END of 1<sup>st</sup> excerpt

# **B. Bb Clarinet Excerpts continued**



# 2024 Low Clarinet Audition Material

Student is instructed to record audition material in ONE sitting to ONE mp3 file in the order listed. That SINGLE file is to be delivered to the student's band director for upload to the audition system or uploaded by the student using the director-issued QR code and pin. If possible – save the file as student's name. Tempos are guides – if slower tempos are necessary for the technical etudes, that is completely fine. Do not record with the metronome on. DO NOT be intimidated – just do your best! ©


# The audition system is a BLIND AUDITION system, so DO NOT speak on your recorded audition.

#### A. Scales

- Number of octaves and articulation should be what you are used to doing
  - **Bb Major**
  - Chromatic

#### **B.** Excerpts

Adagietto (=72)



END of 1st excerpt

### **B.** Low Clarinet Excerpts continued



# 2024 Alto/Tenor/Bari Saxophone Audition Material

Student is instructed to record audition material in ONE sitting to ONE mp3 file in the order listed. That SINGLE file is to be delivered to the student's band director for upload to the audition system or uploaded by the student using the director-issued QR code and pin. If possible – save the file as student's name. Tempos are guides – if slower tempos are necessary for the technical etudes, that is completely fine. Do not record with the metronome on. DO NOT be intimidated – just do your best! ©


### The audition system is a BLIND AUDITION system, so DO NOT speak on your recorded audition.

#### A. Scales

- Number of octaves and articulation should be what you are used to doing
  - E Major Alto/Bari Sax; Eb Major Tenor Sax
  - Chromatic

#### **B.** Excerpts

Andante (= 72)





#### END of 1st excerpt

#### **B. All Sax Excerpts continued**







# 2024 Trumpet Audition Material

Student is instructed to record audition material in ONE sitting to ONE mp3 file in the order listed. That SINGLE file is to be delivered to the student's band director for upload to the audition system or uploaded by the student using the director-issued QR code and pin. If possible – save the file as student's name. Tempos are guides – if slower tempos are necessary for the technical etudes, that is completely fine. Do not record with the metronome on. DO NOT be intimidated – just do your best! ©

#### The audition system is a BLIND AUDITION system, so DO NOT speak on your recorded audition.

#### A. Scales

- Number of octaves and articulation should be what you are used to doing
  - **Bb Major**
  - Chromatic

#### **B.** Excerpts

$$(= 96)$$



END of 1st excerpt

# **B.** Trumpet Excerpts continued





# 2024 Horn Audition Material

Student is instructed to record audition material in ONE sitting to ONE mp3 file in the order listed. That SINGLE file is to be delivered to the student's band director for upload to the audition system or uploaded by the student using the director-issued QR code and pin. If possible – save the file as student's name. Tempos are guides – if slower tempos are necessary for the technical etudes, that is completely fine. Do not record with the metronome on. DO NOT be intimidated – just do your best! ©

# The audition system is a BLIND AUDITION system, so DO NOT speak on your recorded audition.

#### A. Scales


- Number of octaves and articulation should be what you are used to doing
  - F Major
  - Chromatic

#### **B.** Excerpts



END of 1st excerpt

# **B.** Horn Excerpts continued





# 2024 Trombone Audition Material

Student is instructed to record audition material in ONE sitting to ONE mp3 file in the order listed. That SINGLE file is to be delivered to the student's band director for upload to the audition system or uploaded by the student using the director-issued QR code and pin. If possible – save the file as student's name. Tempos are guides – if slower tempos are necessary for the technical etudes, that is completely fine. Do not record with the metronome on. DO NOT be intimidated – just do your best! ©

# The audition system is a BLIND AUDITION system, so DO NOT speak on your recorded audition.

#### A. Scales

- Number of octaves and articulation should be what you are used to doing
  - F Major
  - Chromatic

#### **B.** Excerpts



END of 1st excerpt

# **B.** Trombone Excerpts continued







# 2024 Bass Trombone Audition Material


Student is instructed to record audition material in ONE sitting to ONE mp3 file in the order listed. That SINGLE file is to be delivered to the student's band director for upload to the audition system or uploaded by the student using the director-issued QR code and pin. If possible – save the file as student's name. Tempos are guides – if slower tempos are necessary for the technical etudes, that is completely fine. Do not record with the metronome on. DO NOT be intimidated – just do your best! ©

# The audition system is a BLIND AUDITION system, so DO NOT speak on your recorded audition.

#### A. Scales

- Number of octaves and articulation should be what you are used to doing
  - F Major
  - Chromatic

#### **B.** Excerpts



### END of 1<sup>st</sup> excerpt

# **B.** Bass Trombone Excerpts continued



# 2024 BC Euphonium Audition Material

Student is instructed to record audition material in ONE sitting to ONE mp3 file in the order listed. That SINGLE file is to be delivered to the student's band director for upload to the audition system or uploaded by the student using the director-issued QR code and pin. If possible – save the file as student's name. Tempos are guides – if slower tempos are necessary for the technical etudes, that is completely fine. Do not record with the metronome on. DO NOT be intimidated – just do your best! ©

# The audition system is a BLIND AUDITION system, so DO NOT speak on your recorded audition.

#### A. Scales

- Number of octaves and articulation should be what you are used to doing
  - F Major
  - Chromatic

#### **B.** Excerpts



#### END of 1<sup>st</sup> excerpt

### Next excerpt on next page

M f

# **B. BC Euphonium Excerpts continued**

# Allegretto grazioso ( $\downarrow = 120$ )



# 2024 TC Euphonium Audition Material

Student is instructed to record audition material in ONE sitting to ONE mp3 file in the order listed. That SINGLE file is to be delivered to the student's band director for upload to the audition system or uploaded by the student using the director-issued QR code and pin. If possible – save the file as student's name. Tempos are guides – if slower tempos are necessary for the technical etudes, that is completely fine. Do not record with the metronome on. DO NOT be intimidated – just do your best! ©

# The audition system is a BLIND AUDITION system, so DO NOT speak on your recorded audition.

#### A. Scales

- Number of octaves and articulation should be what you are used to doing
  - F Major
  - Chromatic

### **B.** Excerpts



END of 1st excerpt

# **B. TC Euphonium Excerpts continued**

# Allegretto grazioso ( $\downarrow$ = 120)



# 2024 Tuba Audition Material

Student is instructed to record audition material in ONE sitting to ONE mp3 file in the order listed. That SINGLE file is to be delivered to the student's band director for upload to the audition system or uploaded by the student using the director-issued QR code and pin. If possible – save the file as student's name. Tempos are guides – if slower tempos are necessary for the technical etudes, that is completely fine. Do not record with the metronome on. DO NOT be intimidated – just do your best! ©

# The audition system is a BLIND AUDITION system, so DO NOT speak on your recorded audition.

#### A. Scales

- Number of octaves and articulation should be what you are used to doing
  - Bb Major
  - Chromatic

#### **B.** Excerpts



END of 1st excerpt

# **B.** Tuba Excerpts continued









# 2024 String Bass Audition Material


Student is instructed to record audition material in ONE sitting to ONE mp3 file in the order listed. That SINGLE file is to be delivered to the student's band director for upload to the audition system or uploaded by the student using the director-issued QR code and pin. If possible – save the file as student's name. Tempos are guides – if slower tempos are necessary for the technical etudes, that is completely fine. Do not record with the metronome on. DO NOT be intimidated – just do your best! ©

# The audition system is a BLIND AUDITION system, so DO NOT speak on your recorded audition.

#### A. Scales

- Number of octaves and articulation should be what you are used to doing
  - F Major
  - Chromatic

#### **B.** Excerpts



#### END of 1st excerpt

# **B. String Bass Excerpts continued**



## 2024 Percussion Audition Material – Page 1

Student is instructed to record audition material in ONE sitting to ONE mp3 file in the order listed. That SINGLE file is to be delivered to the student's band director for upload to the audition system or uploaded by the student using the director-issued QR code and pin. If possible – save the file as student's name. Tempos are guides – if slower tempos are necessary for the technical etudes, that is completely fine. Do not record with the metronome on. DO NOT be intimidated – just do your best! ©

### The audition system is a BLIND AUDITION system, so DO NOT speak on your recorded audition.

#### **EXCERPTS**



**Snare Drum** 

2024 Percussion Audition Material – Page 2

Mallet

xylophone or marimba



2024 Percussion Audition Material – Page 3

# <u>Timpani</u>

